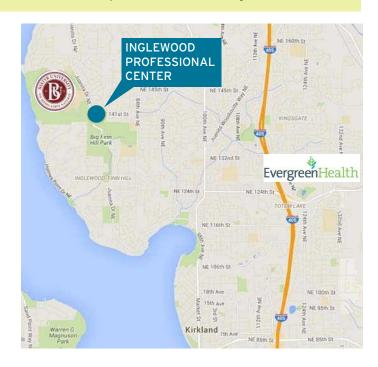


Inglewood Professional Center is a multi-tenant medical/dental park located near the Bastyr University Campus in Kirkland. The Center consists of 4 buildings occupied by eight medical/dental practices, serving north Kirkland, Bothell, Woodinville and the areas of Juanita, Kenmore and Lake Forest Park. Inglewood Professional Center is well-located on a highly visible corner across from a community shopping center anchored by QFC and Bartell Drugs.

### **FEATURES**

- · Suite 7317 NE 141st Street, Kirkland, WA
- 1,800 RSF
- Asking Rate: \$24.00/RSF, NNN
- Est. 2018 Operating Expenses: \$9.24/RSF
- Utilities: In addition to operating expenses, tenant pays for its prorated share of water/sewer. The suite is separately metered for electricity - tenant pays utility company directly.
- On-site parking at 5 stalls per 1,000 SF at no charge.
   Additional parking for staff has been reserved across the street for additional monthly fee.
- This is only the 2nd vacancy in 25 years in this highly successful center
- Other tenants include; general dentistry, eye & vision care, family medicine, physical therapy, and dental lab



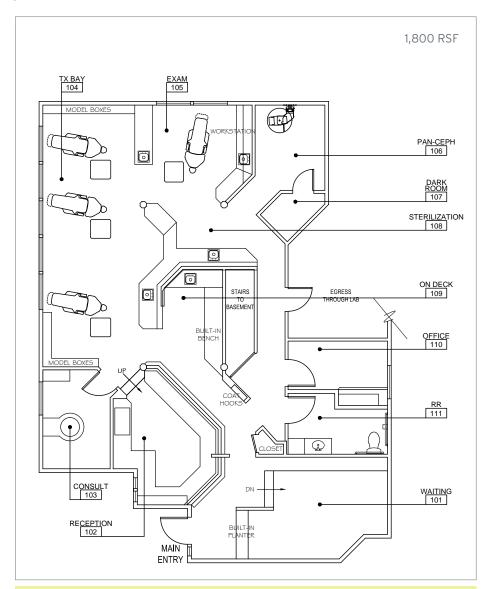
#### For more information, please contact:

Ann Bishop, MBA bishop@wallaceproperties.com 425-278-6308 Direct 206-229-7523 Mobile



Inglewood Professional Center | 7317-7311 NE 141st Street | Kirkland, WA 98034

Space features high ceilings, lots of natural light in a park-like setting.









This fully-fixtured dental office was designed by Officeraps, Inc. Interior Design, for general dentistry or orthodontics, accommodating 4 to 5 patient chairs in an open concept with separate rooms for imaging and private consultation. The space plan can be re-designed to accommodate closed operatories and can serve a number of different uses.

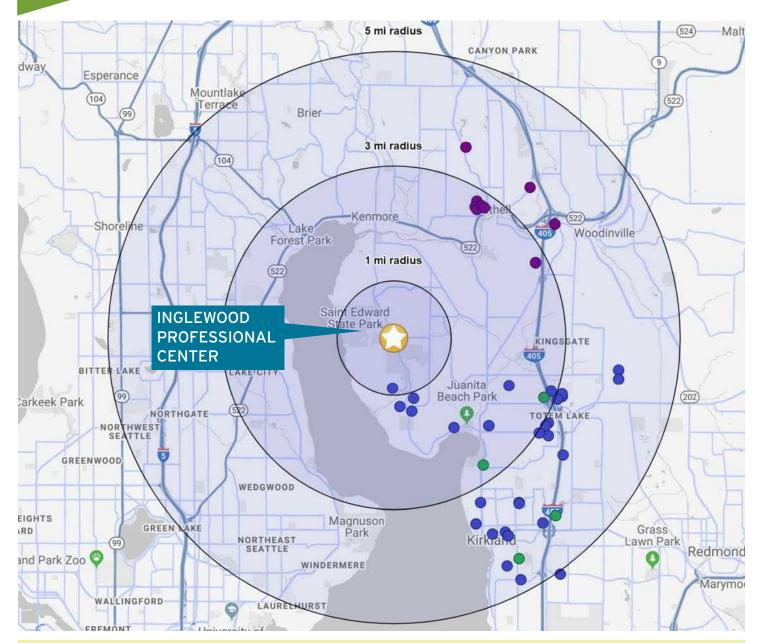
#### For more information, please contact:

Ann Bishop, MBA bishop@wallaceproperties.com 425-278-6308 Direct 206-229-7523 Mobile



Inglewood Professional Center | 7317-7311 NE 141st Street | Kirkland, WA 98034

Local Development Projects



Ideally located in the expanding north Kirkland area, Inglewood Professional Center serves countless new families and employees moving into this high-income community. Surrounded by friendly, welcoming neighborhoods, the Center benefits from the construction of exciting new multi-family apartment communities and commercial buildings that are attracting upscale retailers, restaurants, financial services and grocery stores.

#### For more information, please contact:

Ann Bishop, MBA bishop@wallaceproperties.com 425-278-6308 Direct 206-229-7523 Mobile



Inglewood Professional Center | 7317-7311 NE 141st Street | Kirkland, WA 98034



Inglewood Professional Center is located on a busy intersection along a main arterial commuter route. Traffic counts along Juanita Drive NE and NE 141st Street are approximately 15,000 cars per day.



#### For more information, please contact:

Ann Bishop, MBA bishop@wallaceproperties.com 425-278-6308 Direct 206-229-7523 Mobile



Inglewood Professional Center | 7317-7311 NE 141st Street | Kirkland, WA 98034

Demographics				
		1 Mile	3 Miles	5 Miles
DS POPULATION	2018 Estimated Population 2023 Projected Population 2010 Census Population 2000 Census Population Projected Annual Growth 2018 to 2023 Historical Annual Growth 2000 to 2018 2018 Median Age 2018 Estimated Households 2023 Projected Households	18,365 19,597 16,551 16,749 1.3% 0.5% 36.7 7,212 7,728	104,173 111,124 92,535 87,521 1.3% 1.1% 37.3 43,034 46,122	269,221 287,800 236,831 219,847 1.4% 1.2% 38.5
HOUSEHOLDS	2010 Census Households 2000 Census Households Projected Annual Growth 2018 to 2023 Historical Annual Growth 2000 to 2018	6,517 6,226 1.4% 0.9%	38,143 35,337 1.4% 1.2%	98,148 89,842 1.4% 1.4%
RACE/ETHNICITY	2018 Estimated White 2018 Estimated Black or African American 2018 Estimated Asian or Pacific Islander 2018 Estimated American Indian or Native Alaskan 2018 Estimated Other Races 2018 Estimated Hispanic	73.6% 2.7% 13.6% 0.5% 9.6% 9.4%	72.9% 2.7% 15.2% 0.5% 8.7% 9.1%	72.1% 3.3% 16.4% 0.5% 7.7% 7.8%
INCOME	2018 Estimated Average Household Income 2018 Estimated Median Household Income 2018 Estimated Per Capita Income	\$133,754 \$108,778 \$52,656	\$137,882 \$107,345 \$57,053	\$146,007 \$114,027 \$60,721
EDUCATION (Age 25+)	2018 Estimated Elementary (Grade Level 0 to 8) 2018 Estimated Some High School (Grade Level 9 to 11) 2018 Estimated High School Graduate 2018 Estimated Some College 2018 Estimated Associates Degree Only 2018 Estimated Bachelors Degree Only 2018 Estimated Graduate Degree	2.0% 2.6% 14.3% 21.1% 9.0% 34.4% 16.6%	2.0% 2.4% 12.8% 19.0% 8.5% 35.8% 19.4%	1.8% 2.5% 11.6% 17.6% 8.0% 34.7% 23.8%
BUSINESS	2018 Estimated Total Businesses 2018 Estimated Total Employees 2018 Estimated Employee Population per Business 2018 Estimated Residential Population per Business	310 1,896 6.1 59.2	4,667 44,799 9.6 22.3	11,657 111,915 9.6 23.1

### For more information, please contact:

Ann Bishop, MBA bishop@wallaceproperties.com 425-278-6308 Direct 206-229-7523 Mobile